









Year 2

Meet the Teachers

2022



Who's who?



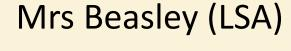
Miss Falconer (Butterworth)



Miss Van Niekerk (Ahlberg)



Mrs Asquith (LSA)





Miss Hinds (LSA)

Our Curriculum Overview

YEAR 2	TERM 1	TERM 2	TERM 3	TERM 4	TERM 5	TERM 6
READING	Claude going for Gold	Claude going for Gold	Flat Stanley	Flat Stanley	Oliver and the Seawigs	Oliver and the Seawigs
WRITING	Descriptive Narrative Instructions	Diary Poetry Advert	Traditional Tale Factfile	Fairytale Newspaper Poetry	Biography Playscript	Fable Leaflet Poetry
MATHS	Place Value Addition and Subtraction	Money Multiplication and Division	Multiplication and Division Statistics Shape	Fractions Measurement	Position and Direction Problem Solving Time	Measurement Investigation
SCIENCE	Playground Games	Building a Playhouse	Animals Including Humans	Plants	Living Things an	d Their Habitats
HISTORY		Transport through Time		Extraordinary Explorers		London's Burning
GEOGRAPHY	You're Europe		Wonderful World		Coming to Kenya	
RE	Christianity - Is it possible to be kind to everyone all of the time?	Christianity - Why did God give Jesus to the world?	Islam - Does praying at regular intervals everyday help Muslims in their every day life?	Christianity - Is it true that Jesus came back to life again?	Islam - How does going to the mosque give Muslims a sense of belonging?	Islam - Does completing Hajj make a person a better Muslim?
Art & Design	Portraits (Drawing)		Still Life (Morandi)		Decorative Pottery (Sculpture)	
D&T	Terrific Towers (structures)		Wonderful world of Wool (textiles)		Dynamic Draw Bridges (mechanical Systems)	



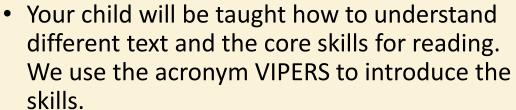
Reading

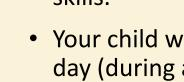


At school:

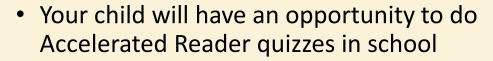


 Your child can choose a book each week from the school library and sign it out.





 Your child will read for about 40 minutes each day (during all lessons).




At home:

- Set aside time to read every day: 15-30 minutes, depending on the age of your child.
- Read a story or a book three or more times.
- Bring the story to life by using it to inspire other games and activities.
- Complete a quiz on accelerated reader once a book has been read.
- Explore reading in your environment: reading a recipe, shopping list, instructions etc.
- Visit the local library every week.









Tips for helping your child read









- Set aside some time
 Find somewhere quiet without any distractions turn off the TV/computer.
- Ask your child to choose a book
 Sharing books they have chosen shows you care what they think and that their opinion matters. This means they are more likely to engage with the book.
- Sit close together
 Encourage your child to hold the book themselves and/or turn the pages.
 - Point to the pictures
 If there are illustrations, relate them to something your child knows. Ask them to describe the characters or situation or what will happen next. Encourage them to tell you the story by looking at the pictures.
- Point out important words
 Discuss words which are important to understanding the story. What do they think they mean? Share ideas and draw a picture of the word.
 - Encourage your child to talk about the book
 Talking about the characters and their dilemmas helps children understand relationships and is an excellent way for you to get to know each other or discuss difficult issues. Give your child plenty of time to respond. Ask them what will happen next, how a character might be feeling or how the book makes them feel.
- And lastly, above all make it fun!
 It doesn't matter how you read with a child, as long as you both enjoy the time together. Don't be afraid to use funny voices children love this!



Multiplication Tables



At school:



 We will practice multiplication tables daily.

 We will apply multiplication and division facts to problems.

By the end of...

Year 2: 2, 5 and 10.

Year 3: 3, 4 and 8

Year 4: all multiplication tables up to 12x12

Try and learn them all in by the end of Year 3!

At home:

 Practice at home using either TTRockstars or any resources or games you choose!







Homework



- Reading every day.
- Multiplication tables every day.
- Maths homework on MyMaths website
- Spelling homework on Spelling Shed website









Physical Education



Our PE Days are:



TUESDAY and **WEDNESDAY**



Physical Education Kit - please allow your child to bring their PE kit to school

- Black shorts or track suit bottoms
- School house P.E. T-shirt or plain white shirt
- Plain black hoodie or tracksuit top
- Black trainers













School Uniform

- School jumper or cardigan
- White shirt or white polo shirt
- Grey or black trousers, shorts, skirt or pinafore
- Plain grey, white or black socks or tights
- Black leather or leather look shoes (no coloured logos, no boots, trainers, high heels, open toed shoes or sandals to be worn, no air bubbles)
- Please make sure items are clearly labelled with your child's name, including coats, hats and scarves.

Hair and Jewellery:


- Hair should be neat in appearance without extreme length or style. Hair should be natural in colour. It should be no shorter than Grade 2 and without steps, lines or patterns.
- For reasons or health and safety, long hair must be tied back with blue, black, grey, burgundy/maroon or white hair ties, clips or bands.
- For health and safety reasons, earrings cannot be worn during PE. Children will need to be able to remove and put earrings back themselves. We only allow plain stud earrings which are not dangling.
- Pupils should also not wear makeup or 'false nails'.
- No bracelets.

Pupils without the correct uniform:

Teachers will discuss any issues with uniform with parents/carers and ask them to support the school by arranging for the correct uniform to be worn within a reasonable time frame.

Pupils without school shoes will be lent a pair of plimsolls to wear for the day (whilst inside the building). If uniform breaches continue, we will support parents/carers by finding any lost property.

Pupils without the correct PE kit will not be permitted to take part in physical activity.





Attendance & Punctuality



We expect every pupil to be at school, on time, ready to learn every day. Thank you for your support in getting your child to school ready to learn and on time. This is critical for your child to succeed in life – reading is first in our timetable!

What is good attendance?



Your child must be at school every day. If they are unwell most children should not need more than 4 days ACROSS THE YEAR to recover



Attendance	Description	Approx. days lost per year	Approx. weeks lost per year
99-100%	Excellent	0-4	Less than 1
97-98%	Good	5-9	1-2
96%	Satisfactory	10-13	2-3
90-95%	Unsatisfactory	14-18	3-4
Below 90%	Persistent Absence	More than 19	More than 4





Communication









- We communicate through sending letters and newsletters to your email!! (Check your junk folder and update us if you change your email)
- Dinners and trips are booked and paid via ParentPay
- If you need to discuss anything please arrange a meeting with your child's class teacher. There are several points in the year where we will report progress to you formally.











Important Messages

Collection/ Dismissal

- Pupils must be collected by one of the named adults on our pupil data Management Information System (MIS). This
 is informed by registration forms for the school and updated periodically by parents/carers.
- Parents/carers may write to the school to change or add to this list. This letter will be kept in the pupil fie.
- Older siblings must be 16 years of age and over to collect and a signed and dated note must be on file.
- All pupils must be collected on time.
- Walking home alone: only pupils in Years 5 and 6 are allowed to walk home alone. A signed and dated note from the parent/carer must be provided and be kept in the pupil file. This will be recorded in our MIS. Pupils will not be allowed to walk alone with younger siblings and therefore be responsible for them.

Mobile Phones

 Pupils are no longer allowed to bring mobile phones to school. This decision has been taken following unsafe use of phones on the school site by pupils. Pupils live sufficiently close enough to school to not require a phone. Pupils who walk alone also risk being a target of crime with these devices.

Medication

If your child has prescribed medication (and only prescribed medication) please collect a Prescribed Medication
Form from the office and provide updated details. If your child has asthma you will need to check their inhaler has
not expired.